RESEARCH ARTICLE

Open Access



International Network of Chronic Kidney Disease cohort studies (iNET-CKD): a global network of chronic kidney disease cohorts

Thomas Dienemann¹⁺, Naohiko Fujii²⁺, Paula Orlandi², Lisa Nessel², Susan L. Furth³, Wendy E. Hoy⁴, Seiichi Matsuo⁵, Gert Mayer⁶, Shona Methven⁷, Franz Schaefer⁸, Elke S. Schaeffner⁹, Laura Solá¹⁰, Bénédicte Stengel¹¹, Christoph Wanner¹², Luxia Zhang¹³, Adeera Levin¹⁴, Kai-Uwe Eckardt¹ and Harold I. Feldman^{2,15*}

Abstract

Background: Chronic kidney disease (CKD) is a global health burden, yet it is still underrepresented within public health agendas in many countries. Studies focusing on the natural history of CKD are challenging to design and conduct, because of the long time-course of disease progression, a wide variation in etiologies, and a large amount of clinical variability among individuals with CKD. With the difference in health-related behaviors, healthcare delivery, genetics, and environmental exposures, this variability is greater across countries than within one locale and may not be captured effectively in a single study.

Methods: Studies were invited to join the network. Prerequisites for membership included: 1) observational designs with a priori hypotheses and defined study objectives, patient-level information, prospective data acquisition and collection of bio-samples, all focused on predialysis CKD patients; 2) target sample sizes of 1,000 patients for adult cohorts and 300 for pediatric cohorts; and 3) minimum follow-up of three years. Participating studies were surveyed regarding design, data, and biosample resources.

Results: Twelve prospective cohort studies and two registries covering 21 countries were included. Participants age ranges from >2 to >70 years at inclusion, CKD severity ranges from stage 2 to stage 5. Patient data and biosamples (not available in the registry studies) are measured yearly or biennially. Many studies included multiple ethnicities; cohort size ranges from 400 to more than 13,000 participants. Studies' areas of emphasis all include but are not limited to renal outcomes, such as progression to ESRD and death.

(Continued on next page)

[†]Equal contributors

Epidemiology and Biostatistics, Perelman School of Medicine, University of Pennsylvania, Philadelphia, USA

¹⁵Department of Medicine, Perelman School of Medicine at the University of Pennsylvania, Philadelphia, USA

Full list of author information is available at the end of the article



© 2016 The Author(s). Open Access This article is distributed under the terms of the Creative Commons Attribution 4.0 International License (http://creativecommons.org/licenses/by/4.0/), which permits unrestricted use, distribution, and reproduction in any medium, provided you give appropriate credit to the original author(s) and the source, provide a link to the Creative Commons license, and indicate if changes were made. The Creative Commons Public Domain Dedication waiver (http://creativecommons.org/publicdomain/zero/1.0/) applies to the data made available in this article, unless otherwise stated.

^{*} Correspondence: hfeldman@mail.med.upenn.edu

²Department of Biostatistics and Epidemiology, Center for Clinical

Page 2 of 9

(Continued from previous page)

Conclusions: iNET-CKD (International Network of CKD cohort studies) was established, to promote collaborative research, foster exchange of expertise, and create opportunities for research training. Participating studies have many commonalities that will facilitate comparative research; however, we also observed substantial differences. The diversity we observed across studies within this network will be able to be leveraged to identify genetic, behavioral, and health services factors associated with the course of CKD. With an emerging infrastructure to facilitate interactions among the investigators of iNET-CKD and a broadly defined research agenda, we are confident that there will be great opportunity for productive collaborative investigations involving cohorts of individuals with CKD.

Keywords: Cohort study, Network, CKD, Epidemiology, Diversity

Abbreviations: ABI, Ankle-brachial index; ABPM, Ambulatory blood pressure monitoring; AT, Austria; CA, Canada; CH, Switzerland; CKD, Chronic kidney disease; CZ, Czech Republic; DE, Germany; ECG, electrocardiogram; Echocardio, echocardiogram; eGFR, estimated glomerular filtration rate; ESRD, End-stage renal disease; FR, France; GB, United Kingdom; HU, Hungary; IT, Italy; LT, Lithuania; NL, Netherlands; PL, Poland; PT, Portugal; PWV, Pulse wave velocity; RS, Serbia; SW, Sweden; TR, Turkey; US, United States

Background

Chronic kidney disease (CKD) represents a large burden of morbidity across the globe affecting between 10 and 16 % of all adults [1–6]. Importantly, CKD has been identified to substantially elevate the risk of cardiovascular disease and mortality [7]. When diagnosed early, progression of CKD can be delayed, postponing the potent negative impact of end-stage renal disease (ESRD) on quality of life and survival. Despite the size of the burden, CKD is under-acknowledged as a public health concern. While it is well recognized that CKD augments the risk for cardiovascular disease [8], it is often not mentioned in public health agendas, thus limiting research opportunities from public funding agencies.

Because the natural history of CKD is often long, CKD is challenging to study. Its etiologies are numerous and some are rare. Outcomes from CKD such as dialysis and transplantation may take years to occur, and over that time, intercurrent illness, health behaviors, and environmental exposures may alter its course, accelerate its progression, and lead to premature death from cardiovascular disease. Further, there is a large amount of clinical variability among individuals with CKD making yet more complex the design and conduct of clinical studies, with or without interventions. This variability is yet greater across national boundaries than within any one locale in light of the associated variations in health-related behaviors, healthcare delivery, genetics and environmental exposures.

An improved understanding of the natural history of CKD, of factors associated with its progression and the occurrence of morbid complications, as well as its impact on quality of life, is urgently required. This detailed understanding is essential if we are to design robust interventional studies, and potentially improve the outcomes of those living with CKD.

Well-designed cohort studies permit rigorous tracking of individual patients over time. There are numerous examples of important long-term cohort studies in cardiovascular disease (Framingham Heart Study, Nurses' Health Study, etc.). Several large cohort studies have also collected a limited set of kidney function parameters and helped us to understand CKD prevalence and associations between CKD and cardiovascular disease. More recently, a number of cohort studies focused on CKD have been implemented in different parts of the world. These prospective studies have many similarities, and in general, aim to investigate the factors associated with progression of CKD and its negative health consequences.

The purpose of this paper is to describe the current state of these national and regional cohort studies, currently organized in a 'virtual' network called iNET-CKD, to form the basis for collaborative research and research training in CKD. We describe the criteria for membership in this network, contrast the current member studies, and highlight the types of questions this network is well-positioned to address.

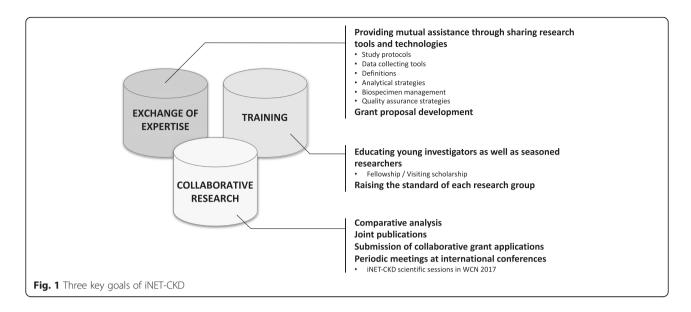
Methods

History of the network

Building on informal collaborations among the CRIC study (USA), CKD-JAC (Japan), GCKD (Germany) and C-Stride (China), members of this network participated in a 2010 NIH-sponsored "inventory meeting" of ongoing studies of CKD around the globe. A formal call for participation was organized in 2011, by investigators from CRIC and GCKD, and leveraging knowledge of other established cohorts, using some general criteria (listed below). With facilitation and endorsement by the ISN in 2012, the iNET-CKD network was formally established.

Goals of the iNET-CKD (Fig. 1) *Collaborative research*

Perhaps most important, the network strives to promote opportunities for joint research involving two or more



network members. These collaborations include the work on common research questions, either through merging of existing data or through joint analyses of bio-samples. We also hope to increase interest in studies to validate one another's findings. This research will permit examination of different patterns of disease around the globe and expand our understanding of the diversity of clinical manifestations of CKD.

Exchange of expertise

The second task of this network is to create an atmosphere where research groups can provide assistance to one another for advice and guidance concerning questions and problems related to study design and implementation. Shared information at basic levels of study design, such as data structure and variable definitions, will enhance the interpretability of analyses integrating data from multiple cohort studies. Creating an environment for sharing analytical methods and funding opportunities will benefit the cohort studies in the network and promote their ability to extend their scope through development of ancillary studies. Using web-based communication tools among members of the network, we will be able to exchange ideas and have access to a website where questions can be posted.

Training

This network also seeks to facilitate training opportunities for young investigators at sites with sufficient infrastructure to support such training. As well, the network promotes opportunities for experienced researchers to visit other network sights as visiting scholars and professors. Training opportunities offer sustainability and succession planning to all members, which is essential for ongoing support.

Criteria for CKD Cohort Inclusion in the iNET-CKD

Through a consensus-building exercise, a set of common attributes have been defined as prerequisites for membership into the network. These include: 1) observational research designs with a priori hypotheses and defined study objectives, patient-level information, and prospective data collection including a broad spectrum of CKDrelated health outcomes and bio-samples, all focused on predialysis CKD patients; 2) a minimum sample size of 1000 patients for adult cohorts and 300 for studies of children; and 3) a minimum follow-up time of three years. Not included in the network are studies: 1) that focus only on ESRD patients; 2) of the general population; and 3) that are randomized controlled trials, which may have targeted highly selected patient groups that may not represent the larger CKD patient population (Table 1). As a result, iNET-CKD primarily includes prospective observational studies of predialysis CKD patients; however, due to the first and second aims mentioned above, it also facilitates tiered membership levels for

Table 1 Inclusion and exclusion criteria

Inclusion criteria	Exclusion criteria
Observational studies of CKD	ESRD cohorts
 Based on a priori hypotheses and study objectives 	General population cohorts
 Study individuals with CKD 	Randomized controlled trials
 Collect longitudinal data prospectively 	 Clinical databases
 Examine a broad spectrum of CKD-related health outcomes 	
 Collect and analyze bio-samples 	
 Sample size ≥1000 in adult studies and ≥300 in pediatric studies 	
• Duration of follow up \geq 3 years	

regional registries of CKD patients or well-designed retrospective cohort studies for which all inclusion criteria have not been met.

Online questionnaire

To catalog participating studies, we sent out an online survey to 15 prescreened study groups in January 2014, in addition to scanning published protocols and baseline papers of each study. The questionnaire included 121 questions about general information of the study design (e.g. size, locale, duration, goals, and inclusion/exclusion criteria), baseline demographics (e.g. age, sex, estimated glomerular filtration rate (eGFR) levels, and availability of information on socioeconomic status, comorbidities, and lifestyle risks), laboratory measurements (e.g. availability and frequency of measurements), sample collections, imaging studies, and outcome information. Data from each study's principal investigator were obtained electronically. If needed, data were updated through publications and direct contact with the individual study groups. Each study was approved by its respective institutional review boards. No additional approval was obtained to gather summary information for this report, an activity that involved no additional collection of information from study participants.

Results

Participating studies

Principal investigators from 14 studies, including 12 cohort studies, responded to the survey and consented to participation. As a result, the network currently has enrolled 14 studies operating in 21 different countries in Asia, Europe, Australia and North America (Fig. 2). Some of these cohort studies are still enrolling; hence the exact number of study participants continues to grow. Apart from the 12 cohort studies, this network, as mentioned above, also includes large registry studies from Uruguay and Australia, where patients are entered in a database by healthcare providers who participate in the National Renal Healthcare Program (NRHP-Uruguay) and the Queensland Health Renal services, respectively. As of September 30, 2015, this network included nearly 32,000 patients from cohort studies and 20,000, from registries.

Target populations of the participating studies

Table 2 summarizes the characteristics of the target population for each study. Some studies have very narrow eGFR inclusion ranges. However, it is obvious that this study group, as a whole, includes CKD patients with a wide range of renal function. CKiD and the 4C Study were designed exclusively for pediatric CKD patients. Both registry-type studies, the CKD.QLD and the

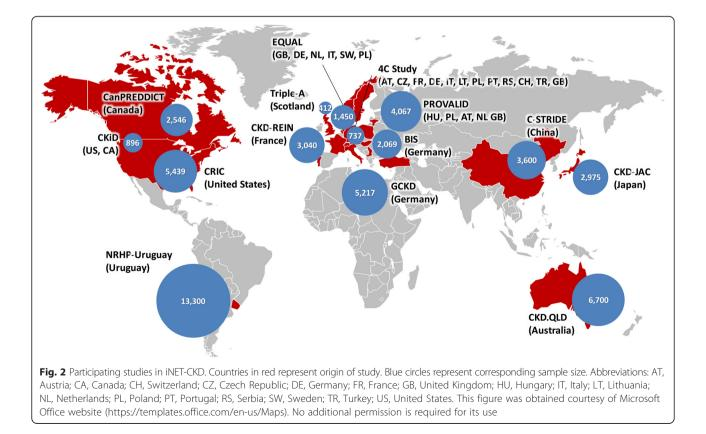


Table 2 Summar	y table for character	istics of the target p	opulations of particip	ating studies in iNET-CKD

Study	Country	Patients	Duration (years)	eGFR Range (mL/min/1.73m ²) 15 30 45 60 90	Age Range (years)	Ethnicity	Sites	Academic or non- academic sites
BIS ¹³	Germany	2,069	8	<	≥70	Mono	13	Both
CanPREDDICT ¹⁴	Canada	2,546	5	\leftrightarrow	≥19 or ≥2 for children	Multi	25	Both
CKD.QLD ¹⁵	Australia	6,700	No limit		≥18	Multi	14	Both
CKD-JAC ^{16, 17}	Japan	2,975	9	<>	20 – 75	Mono	17	Both
CKD-REIN ¹⁸	France	3,040	5	\longleftrightarrow	≥18	Multi	40	Both
CKiD ¹⁹	US, CA	896	15	← →	1-16	Multi	48	Academic
CRIC ^{20, 21}	United States	5,439	15	<>	21 – 79	Multi	7	Academic
C-STRIDE ²²	China	3,600	5	←→	18 - 74	Multi	39	Both
EQUAL ²³	GB, DE, NL, IT, SW, PL	1,450	4		≥65	Multi	114	Both
GCKD ^{24, 25}	Germany	5,217	10		18 - 74	Mono	169	Both
PROVALID	HU, PL, AT, NL, GB	4,067	4		18 – 75	Mono	78	Both
NRHP-Uruguay ^{26, 27}	Uruguay	13,300	No limit		≥18	Multi	31	Non-academic
Triple-A	Scotland	412	10	\longleftrightarrow	≥18	Mono	7	Non-academic
4C Study ²⁸	AT, CZ, FR, DE, IT, LT, PL, PT, RS, CH, TR, GB	737	6	\leftrightarrow	6 – 17	Multi	54	Both
Total		52,448						

ABBREVIATIONS: AT, Austria; CA, Canada; CH, Switzerland; CN, China; CZ, Czech Republic; DE, Germany; FR, France; GB, United Kingdom; HU, Hungary; IT, Italy; LT, Lithuania; NL, Netherlands; PL, Poland; PT, Portugal; RS, Serbia; SW, Sweden; TR, Turkey; US, United States;

NRHP-Uruguay, only include adult CKD patients (18 years or older). Most studies include multiple ethnicities; however, several such as BIS, CKD-JAC, GCKD, and Triple-A, only include a single ethnicity. All studies have enrolled participants from multiple centers that were, in many but not all cases, academic facilities.

Kidney measures, baseline covariates, and follow-up intervals

All participating studies have either biennial or annual follow-up, which includes serum creatinine and urine albumin-to-creatinine ratios or urine protein-to-creatinine ratios. Despite lack of standardization of measurements of common laboratory parameters, calibration may be achieved through exchange of samples and detailed descriptions of the collection process. All studies have data on potential confounders of associations between kidney function and outcomes. Among these are: age, race/ethnicity, smoking, history of cardiovascular disease, diabetes mellitus, hypertension status, and body mass index. Furthermore, all studies collect data on medications and all, except one, on hospitalization. Although major laboratory parameters, such as serum creatinine and albumin, are being measured annually in most studies, there is some heterogeneity in the data collection with regard to imaging studies (Table 3). Six studies have collected echocardiograms, while two and six studies have collected ankle-

Table 3 Summary table for	imaging studies in the participating
studies	

Study	ECG	Echocardio	ABI	ABPM	PWV
BIS	-	-	-	+	+
CanPREDDICT	+	+	-	-	-
CKD.QLD	-	-	-	-	-
CKD-JAC	+	+	+	+	+
CKD-REIN	-	+	+	-	-
CKiD	-	+	-	+	+
CRIC	+	+	+	+	+
C-STRIDE	+	+	-	+	+
EQUAL	+	-	-	-	-
GCKD	-	-	-	-	+
PROVALID	-	-	-	-	-
NRHP-Uruguay	-	-	-	-	-
Triple-A	+	-	-	-	-
4C Study	+	+	-	+	+

Abbreviations: ECG electrocardiogram, Echocardio echocardiogram, ABI anklebrachial index, ABPM ambulatory blood pressure monitoring, PWV pulse wave velocity. Note that all of these imaging studies are not performed systematically brachial index (ABI) and pulse wave velocity (PWV) data, respectively.

Collection of biosamples

Most studies have collected bio-samples. Figure 3 summarizes blood sample collection across the studies, organized by the type of blood samples preserved and whether samples are available for further analyses for harmonization of the laboratory markers or for the measurement of novel, common biomarkers. Some studies are preserving buffy coats from which genetic information may be extracted, while other studies, such as CRIC, CKiD, BIS, and GCKD, have already collected DNA samples for genetic analyses. In CRIC and CKiD, hair and/or nails have also been collected for chemical analyses. Blood and urine sample collections have been done not only at baseline, but also at follow-up visit repeatedly in most studies (Table 4).

Outcome variables

All studies collect information on renal outcomes, e.g. progression to ESRD (initiation of dialysis or kidney transplantation), doubling of creatinine, as well as cardiovascular events (myocardial infarction, heart failure, stroke, etc.), cardiovascular mortality and all-cause mortality (Additional file 1: Table S1). Adjudication of these outcomes, to some extent, is conducted in each of these studies, although there is not a uniform method by which this is done (Additional file 2: Table S2).


Table 4 Summary table for the presence and frequency of	
blood and urine samplings	

Study	Blood	Samples	Urine Samples		
	Baseline	Follow up	Baseline	Follow up	
BIS	+	<1/year	+	<1/year	
CanPREDDICT	-	≥1/year	-	≥1/year	
CKD.QLD	-	-	-	-	
CKD-JAC	+	≥1/year	+	-	
CKD-REIN	+	<1/year	+	<1/year	
CKiD	+	≥1/year	+	≥1/year	
CRIC	+	≥1/year	+	≥1/year	
C-STRIDE	+	≥1/year	+	≥1/year	
EQUAL	+	≥1/year	+	≥1/year	
GCKD	+	<1/year	+	<1/year	
PROVALID	+	≥1/year	+	≥1/year	
NRHP-Uruguay	-	-	-	-	
Triple-A	+	-	+	-	
4C Study	+	≥1/year	+	≥1/year	

Discussion

Commonalities and differences

Participating studies have many commonalities that will facilitate comparative research. Nevertheless, there are also major differences. Some have very unrestricted inclusion criteria in terms of age, race, and renal function (e.g. CanPREDDICT, CKD-REIN, and CRIC). Among these, the CRIC study, however, only includes adult patients. CKiD, another US-based study, examines CKD



specifically in children ages 1 through 16, which covers some of the age-range missing in the CRIC study cohort. On the other hand, BIS, a study based in Berlin, Germany, only included patients aged \geq 70 years. Principally due to relatively homogenous populations, some studies from Europe and Asia include only Caucasians (e.g. GCKD) or Asians (e.g. CKD-JAC or C-STRIDE), while others are ethnically diverse (e.g. CRIC).

Furthermore, some studies focus on more severe stages of renal disease. The EQUAL study, based in six European countries, includes patients with an eGFR of \leq 20 ml/min who are 65 years or older. PROVALID, another multi-country study based in Europe, is limited to investigating renal endpoints in subjects with type 2 diabetes.

Structure

iNET-CKD is an open network. Central coordination is supported by the ISN, which provides administrative services and facilitates linkages with regional boards and programs, including research programs, training opportunities amongst others (http://www.theisn.org/initiatives/inet-ckd). As an international organization committed to linking the developed and developing world, and to excellence in science and education, the ISN is uniquely positioned to facilitate this initiative, while the leadership of the group maintains the scientific autonomy for goal-setting within the group of iNET-CKD participating studies.

Specific features of iNET-CKD as compared with other CKD consortia

The creation of this iNET-CKD will provide a unique opportunity for a scientific exchange among CKD investigators around the globe, as well as to enhance training opportunities for young researchers. The diversity represented within the network will facilitate the identification of yet-unknown factors (genetic, health-related behaviors, healthcare delivery) associated with the development and the course of CKD. Such findings may not only have implications for clinical care of patients with CKD but also for health policy makers.

The prospective design of the participating studies is associated with a high quality of study data and the potential to combine study samples across the network will enhance the ability to examine multiple health outcomes related to CKD.

iNET-CKD is not the only network with the goal to advance research in CKD; there are a number of diseasespecific cohort studies and consortia, such as NEPTUNE [9] and INSIGHT [10] for nephrotic syndrome and collaborative studies on genetic epidemiology in IgA nephropathy [11], CKD (CKDGen [12]), and pediatric nephrology [13]. However, few studies include a wide range of CKD patients. The Chronic Kidney Disease Prognosis Consortium (CKD- PC), established in 2009, is a network of investigators who have access to a minimum set of data from about fifty cohorts or clinical trial populations from around the world drawn from the general-population, populations at highrisk for kidney disease, and populations with CKD [14]. The ability to process information from a diverse set of data, using common analytic plans and codes has proven to be a valuable asset in CKD research studying the prognostic impact of eGFR and albuminuria, as well as establishing the staging of CKD and helping to revise practice guidelines [15]. Complementary to the CKD-PC, iNET-CKD primarily focuses on CKD cohort studies, involving patients with well-phenotyped CKD using extensive patient-level data, and biosamples. Rather than implementing meta-analyses, we seek opportunities to combine primary data from different groups to implement joint analyses. Moreover, iNET-CKD focuses on diverse CKD-related outcomes well beyond progression of CKD and mortality. The granularity of the collected data is very high, and biomaterials are available in almost all participating cohorts, which present the opportunity for coordinated analysis of biomarkers, and serve as an important resource for comparative studies and validation of findings. Projects in the near future involve observations on international variations in dietary patterns related to dietary constituents such as phosphate and sodium as well as variations in clinical strategies for the management of CKD and their respective effects on variations in CKD outcomes.

Strengths and limitations

The variation in inclusion criteria is one of the major strengths of this network. The studied populations are genetically distinct, which will give insight on possible genetic determinants of CKD. Furthermore, these populations also greatly differ with respect to health behaviors, healthcare delivery, and environments. For example, different utilization of medications may play a role in the rapidity of progression of CKD in some studies. This network will provide the opportunity to examine the same ethnicities in multiple countries, providing insights into the specific role of health behaviors and healthcare delivery in CKD outcomes.

This network of cohort studies has certain limitations. While commonalities in study design will facilitate joint projects, inconsistencies in the definition and capture of variables as well as adjudication of outcomes can complicate analyses. Second, races and ethnicities, other than Blacks, Whites and Asians, are underrepresented in our cohorts. Almost all Blacks are African American, and come from North American cohorts. Asians are predominantly Eastern Asian in C-Stride and CKD-JAC, while in EQUAL, South Asians; however, the sample size of South Asians may not be sufficient for stratified

analyses. We, therefore, hope to include emerging studies from India and the African continent in the future.

Conclusion

In summary, this network will aid joint research in the field of CKD around the globe. With an emerging infrastructure to facilitate interactions among investigators, the commitment of currently involved investigators to ensure responsible use of the data, and a broadly defined research agenda, we are confident that there will be ongoing development of new cohort studies around the globe that will join iNET-CKD. This international network will be in an exceptional position to validate findings across geographical and national boundaries, to test hypotheses and to generate new understanding of CKD progression and its complications. These, in turn, can be used to inform clinical trials, potentially serve as a source of patients for clinical trials, and help to inform health policy.

Additional files

Additional file 1: Table S1. Summary of study designs and primary outcomes of interest. Provides an overview of the study designs and primary outcomes of interest for each iNET-CKD Study. Abbreviations: CKD, chronic kidney disease; ESRD, end-stage renal disease; CVD, cardiovascular disease; PWV, pulse wave velocity. (TIF 635 kb)

Additional file 2: Table S2. Summary of baseline covariates, measurements, and event ascertainment among participating studies. Provides a summary of baseline covariates, study measurements, and event ascertainment activities for each iNET-CKD study. Abbreviations: IDMS Cr, IDMS-calibrated serum creatinine; ACR, urinary albumin-to-creatinine ratio; PCR, urinary protein-to-creatinine ratio; CVD, cardiovascular disease; BMI, body mass index. (TIF 1106 kb)

Acknowledgements

The Berlin Initiative Study (BIS) [16] (http://bis.charite.de): Elke S. Schaeffner, Natalie Ebert; Canadian Study of Prediction of Death, Dialysis and Interim Cardiovascular Events (CanPREDDICT) [17] : Adeera Levin, Mila Tang; Chronic Kidney Disease Surveillance and Research in Queensland, Australia (CKD.QLD) [18] (http://www.ckdqld.org): Wendy E. Hoy, Anne Salisbury; Chronic Kidney Disease Japan Cohort Study (CKD-JAC) [19, 20] (https://upload.umin.ac.jp/cgiopen-bin/ctr_e/ctr_view.cgi?recptno=R000023138): Seiichi Matsuo, Akira Hishida; The French Chronic Kidney Disease-Renal Epidemiology and Information Network (CKD-REIN) [21] (https://ckdrein.inserm.fr/): Bénédicte Stengel (coordinator), Christian Jacquelinet, Bruce Robinson, Christian Combe, Ziad A. Massy, Briancon S, Fouque D, Laville M, Frimat L, Pascal C, Herpe YE, Deleuze JF, Morel P, Schanstra J; Chronic Kidney Disease in Children (CKiD) [22] (http://statepi.jhsph.edu/ckid): Susan L. Furth, Judith Jerry-Fluker; Chronic Renal Insufficiency Cohort (CRIC) [23, 24] (http://www.cristudy.org): Harold I. Feldman; The Chinese Cohort Study of Chronic Kidney Disease (C-STRIDE) [25] : Minghui Zhao, Luxia Zhang; The European Quality Study on Treatment in Advanced Chronic Kidney Disease (EQUAL) [26] (http://www.equal-study.org): Kitty Jager, Friedo Dekker, Christoph Wanner; The German Chronic Kidney Disease (GCKD) Cohort [27, 28] (http://www.gckd.org): Kai-Uwe Eckardt, Heike Meiselbach; Multi-national Prospective Cohort Study in Patients with Type 2 Diabetes for Validation of Biomarkers (PROVALID): Gert Mayer; The National Renal Healthcare Program (NRHP)-Uruguay [29, 30] : Laura Solá; The Triple A Kidney Project (Triple-A): Shona Methven; The Cardiovascular Comorbidity in Children with Chronic Kidney Disease (4C) Study [31] (http://www.4c-study.org): Franz Schaefer, Uwe Querfeld;

For further information, see http://www.theisn.org/initiatives/inet-ckd or inquire at research@theisn.org.

Funding

No funding was obtained for this study.

Availability of data and materials

The survey data reported in this manuscript reside in a REDCap database at the University of Pennsylvania. Requests for more detailed aspects of these data than appear in this manuscript can be submitted to the iNET-CKD (research@theisn.org).

Authors' contribution

TD and NF designed and conducted the survey, performed data cleaning, and evaluated and summarized the data. TD drafted the first manuscript and NF modified and finalized the draft after receiving input from all other co-authors. PO helped with data management, contributed to the design of tables and figures, and participated in the drafting of the manuscript. LN advised the design of the survey, organized the committees for iNET-CKD, and participated in the drafting of the manuscript. LN advised all aspects of this project, provided important input into the design and conduct of the survey, and participated in the drafting of the manuscript. WH, SM⁵, SM⁷, FS, ES, LS, BS, CW, and LZ all provided data for this project and participated in the drafting of this manuscript.

Competing interests

TD and NF were funded for tuition at University of Philadelphia by the European Nephrology and Dialysis Institute and Kyowa-Hakko-Kirin (KHK), respectively. BS received expert honoraria from Merck Sharp & Dohme-Chibret (MSD France). HF received advisory and expert honoraria from KHK, GlaxoSmithKline (GSK), and Boehringer Ingelheim. All the other authors declared no competing interests. CKD.QLD is funded by public and private entities including Queensland Health, the Australian NHMRC, AMGEN, Roche, Shire, Janssen and Genzyme-Sanofi. CKD-JAC was sponsored by KHK. The CKD-REIN study is funded by a public private partnership presently involving Amgen, Baxter, Fresenius Medical Care, Lilly, MSD, and Otsuka, and previously also, GSK and Genzyme-Sanofi. PROVALID is sponsored in part by a grant from AbbVie provided to the sponsor of the study which is Medical University Innsbruck. The Triple A Kidney project was part-funded by an unrestricted educational grant from Bristol Myers Squibb.

Consent for publication

Not applicable.

Ethics approval and consent to participate

The data we collected in this study did not include any individual-level information; therefore, this study was exempt from obtaining individual consent from participants of each participating study. The protocols of all participating studies have been reviewed and approved by the local ethics committee prior to their obtaining human data and materials.

Author details

¹Department of Nephrology and Hypertension, University of Erlangen-Nürnberg, Erlangen, Germany. ²Department of Biostatistics and Epidemiology, Center for Clinical Epidemiology and Biostatistics, Perelman School of Medicine, University of Pennsylvania, Philadelphia, USA. ³Division of Pediatric Nephrology, Children's Hospital of Philadelphia, Philadelphia, USA. ⁴Centre for Chronic Disease, School of Medicine, University of Queensland, Brisbane, Queensland, Australia. ⁵Department of Nephrology, Nagoya University Graduate School of Medicine, Nagoya, Japan. ⁶Nephrology and Hypertension, Innsbruck Medical University, Innsbruck, Austria. ⁷School of Clinical Sciences, University of Bristol, Southmead Hospital, Westbury-on-Trym, Bristol, UK. ⁸Division of Pediatric Nephrology, Center for Pediatrics and Adolescent Medicine, University of Heidelberg, Heidelberg, Germany. ⁹Institute of Public Health, Charite University Medicine, Berlin, Germany. ¹⁰Directora Division Epidemiologia, DIGESA-Ministerio Salud Publica, Montevideo, Uruguay. ¹¹Université Paris-Saclay, Univ Paris-Sud, UVSQ, CESP, Centre for Research in Epidemiology and Population Health, Inserm, F-CRIN-INI-CRCT, Villejuif, France. ¹²Department of Internal Medicine I, Division of Nephrology, University of Würzburg, Würzburg, Germany.¹³Renal Division, Department of Medicine, Peking University First Hospital, Peking University Institute of Nephrology, Beijing, China. ¹⁴Division of Nephrology, Department of Medicine, Faculty of Medicine, University of British Columbia,

Vancouver, BC, Canada. ¹⁵Department of Medicine, Perelman School of Medicine at the University of Pennsylvania, Philadelphia, USA.

Received: 26 April 2016 Accepted: 17 August 2016 Published online: 02 September 2016

References

- Mills KT, Xu Y, Zhang W, Bundy JD, Chen CS, Kelly TN, Chen J, He J. A systematic analysis of worldwide population-based data on the global burden of chronic kidney disease in 2010. Kidney Int. 2015;88(5):950–7.
- Hallan SI, Coresh J, Astor BC, Asberg A, Powe NR, Romundstad S, Hallan HA, Lydersen S, Holmen J. International comparison of the relationship of chronic kidney disease prevalence and ESRD risk. J Am Soc Nephrol. 2006; 17(8):2275–84.
- Chadban SJ, Briganti EM, Kerr PG, Dunstan DW, Welborn TA, Zimmet PZ, Atkins RC. Prevalence of kidney damage in Australian adults: The AusDiab kidney study. J Am Soc Nephrol. 2003;14(7 Suppl 2):S131–138.
- Wen CP, Cheng TY, Tsai MK, Chang YC, Chan HT, Tsai SP, Chiang PH, Hsu CC, Sung PK, Hsu YH, et al. All-cause mortality attributable to chronic kidney disease: a prospective cohort study based on 462 293 adults in Taiwan. Lancet. 2008;371(9631):2173–82.
- 5. Iseki K. Chronic kidney disease in Japan. Intern Med. 2008;47(8):681-9.
- Bruck K, Stel VS, Gambaro G, Hallan S, Volzke H, Arnlov J, Kastarinen M, Guessous I, Vinhas J, Stengel B, et al. CKD prevalence varies across the European general population. J Am Soc Nephrol. 2015.
- Matsushita K, van der Velde M, Astor BC, Woodward M, Levey AS, de Jong PE, Coresh J, Gansevoort RT. Association of estimated glomerular filtration rate and albuminuria with all-cause and cardiovascular mortality in general population cohorts: a collaborative meta-analysis. Lancet. 2010;375(9731): 2073–81.
- Go AS, Chertow GM, Fan D, McCulloch CE, Hsu CY. Chronic kidney disease and the risks of death, cardiovascular events, and hospitalization. N Engl J Med. 2004;351(13):1296–305.
- Gadegbeku CA, Gipson DS, Holzman LB, Ojo AO, Song PX, Barisoni L, Sampson MG, Kopp JB, Lemley KV, Nelson PJ, et al. Design of the Nephrotic Syndrome Study Network (NEPTUNE) to evaluate primary glomerular nephropathy by a multidisciplinary approach. Kidney Int. 2013;83(4):749–56.
- Hussain N, Zello JA, Vasilevska-Ristovska J, Banh TM, Patel VP, Patel P, Battiston CD, Hebert D, Licht CP, Piscione TD, et al. The rationale and design of Insight into Nephrotic Syndrome: Investigating Genes, Health and Therapeutics (INSIGHT): a prospective cohort study of childhood nephrotic syndrome. BMC Nephrol. 2013;14:25.
- Kiryluk K, Li Y, Sanna-Cherchi S, Rohanizadegan M, Suzuki H, Eitner F, Snyder HJ, Choi M, Hou P, Scolari F, et al. Geographic differences in genetic susceptibility to IgA nephropathy: GWAS replication study and geospatial risk analysis. PLoS Genet. 2012;8(6), e1002765.
- Pattaro C, Teumer A, Gorski M, Chu AY, Li M, Mijatovic V, Garnaas M, Tin A, Sorice R, Li Y, et al. Genetic associations at 53 loci highlight cell types and biological pathways relevant for kidney function. Nat Commun. 2016;7: 10023.
- Wuttke M, Wong CS, Wuhl E, Epting D, Luo L, Hoppmann A, Doyon A, Li Y, Sozeri B, Thurn D, et al. Genetic loci associated with renal function measures and chronic kidney disease in children: the Pediatric Investigation for Genetic Factors Linked with Renal Progression Consortium. Nephrol Dial Transplant 2016;31(2):262–9.
- Matsushita K, Ballew SH, Astor BC, Jong PE, Gansevoort RT, Hemmelgarn BR, Levey AS, Levin A, Wen CP, Woodward M, et al. Cohort profile: the chronic kidney disease prognosis consortium. Int J Epidemiol. 2013;42(6):1660–8.
- Levey AS, de Jong PE, Coresh J, El Nahas M, Astor BC, Matsushita K, Gansevoort RT, Kasiske BL, Eckardt KU. The definition, classification, and prognosis of chronic kidney disease: a KDIGO Controversies Conference report. Kidney Int. 2011;80(1):17–28.
- Schaeffner ES, van der Giet M, Gaedeke J, Tolle M, Ebert N, Kuhlmann MK, Martus P. The Berlin initiative study: the methodology of exploring kidney function in the elderly by combining a longitudinal and cross-sectional approach. Eur J Epidemiol. 2010;25(3):203–10.
- Levin A, Rigatto C, Brendan B, Madore F, Muirhead N, Holmes D, Clase CM, Tang M, Djurdjev O. Cohort profile: Canadian study of prediction of death, dialysis and interim cardiovascular events (CanPREDDICT). BMC Nephrol. 2013;14:121.

- Venuthurupalli SK, Hoy WE, Healy HG, Salisbury A, Fassett RG: CKD.QLD: chronic kidney disease surveillance and research in Queensland, Australia. Nephrol Dial Transplant 2012, 27 Suppl 3:iii139-145.
- Imai E, Matsuo S, Makino H, Watanabe T, Akizawa T, Nitta K, limuro S, Ohashi Y, Hishida A. Chronic Kidney Disease Japan Cohort (CKD-JAC) study: design and methods. Hypertens Res. 2008;31(6):1101–7.
- Imai E, Matsuo S, Makino H, Watanabe T, Akizawa T, Nitta K, Iimuro S, Ohashi Y, Hishida A. Chronic Kidney Disease Japan Cohort study: baseline characteristics and factors associated with causative diseases and renal function. Clin Exp Nephrol. 2010;14(6):558–70.
- Stengel B, Combe C, Jacquelinet C, Briancon S, Fouque D, Laville M, Frimat L, Pascal C, Herpe YE, Deleuze JF, et al. The French Chronic Kidney Disease-Renal Epidemiology and Information Network (CKD-REIN) cohort study. Nephrol Dial Transplant. 2014;29(8):1500–7.
- Furth SL, Abraham AG, Jerry-Fluker J, Schwartz GJ, Benfield M, Kaskel F, Wong C, Mak RH, Moxey-Mims M, Warady BA. Metabolic abnormalities, cardiovascular disease risk factors, and GFR decline in children with chronic kidney disease. Clin J Am Soc Nephrol. 2011;6(9):2132–40.
- Feldman HI, Appel LJ, Chertow GM, Cifelli D, Cizman B, Daugirdas J, Fink JC, Franklin-Becker ED, Go AS, Hamm LL, et al. The Chronic Renal Insufficiency Cohort (CRIC) study: design and methods. J Am Soc Nephrol. 2003;14(7 Suppl 2):S148–153.
- Lash JP, Go AS, Appel LJ, He J, Ojo A, Rahman M, Townsend RR, Xie D, Cifelli D, Cohan J, et al. Chronic Renal Insufficiency Cohort (CRIC) study: baseline characteristics and associations with kidney function. Clin J Am Soc Nephrol. 2009;4(8):1302–11.
- 25. Gao B, Zhang L, Wang H, Zhao M. Chinese cohort study of chronic kidney disease: design and methods. Chin Med J (Engl). 2014;127(11):2180–5.
- Jager KJ, Ocak G, Drechsler C, Caskey FJ, Evans M, Postorino M, Dekker FW, Wanner C: The EQUAL study: a European study in chronic kidney disease stage 4 patients. Nephrol Dial Transplant 2012, 27 Suppl 3:iii27-31.
- Eckardt KU, Barthlein B, Baid-Agrawal S, Beck A, Busch M, Eitner F, Ekici AB, Floege J, Gefeller O, Haller H, et al. The German Chronic Kidney Disease (GCKD) study: design and methods. Nephrol Dial Transplant. 2012;27(4): 1454–60.
- Titze S, Schmid M, Kottgen A, Busch M, Floege J, Wanner C, Kronenberg F, Eckardt KU. Disease burden and risk profile in referred patients with moderate chronic kidney disease: composition of the German Chronic Kidney Disease (GCKD) cohort. Nephrol Dial Transplant. 2015;30(3):441–51.
- Mazzuchi N, Schwedt E, Sola L, Gonzalez C, Ferreiro A. Risk factors and prevention of end stage renal disease in Uruguay. Ren Fail. 2006;28(8):617–25.
- Schwedt E, Sola L, Rios PG, Mazzuchi N. Improving the management of chronic kidney disease in Uruguay: a National renal healthcare program. Nephron Clin Pract. 2010;114(1):c47–59.
- Querfeld U, Anarat A, Bayazit AK, Bakkaloglu AS, Bilginer Y, Caliskan S, Civilibal M, Doyon A, Duzova A, Kracht D, et al. The Cardiovascular Comorbidity in Children with Chronic Kidney Disease (4C) study: objectives, design, and methodology. Clin J Am Soc Nephrol. 2010;5(9):1642–8.

Submit your next manuscript to BioMed Central and we will help you at every step:

- We accept pre-submission inquiries
- Our selector tool helps you to find the most relevant journal
- We provide round the clock customer support
- Convenient online submission
- Thorough peer review
- Inclusion in PubMed and all major indexing services
- Maximum visibility for your research

Submit your manuscript at www.biomedcentral.com/submit

